

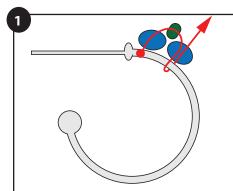
Fan Flare Hoop Earrings

Components

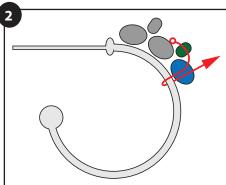
- (1 pair) Z011593 15mm Gold Plated Hoop Earrings with 3mm Ball
- (1 pk) Z013491 4mm Opaque Red Rondelle Chinese Crystal Beads
- (1 tube) SB01406 Jet SuperDuo
- (1 tube) SB0423 11/0 Galvanized Gold Miyuki Seed Bead
- (1 tube) \$B00107 8/0 Galvanized Gold Miyuki Seed Bead
- (1 spool) A006587 Crystal Fireline Thread
- Beading Needle



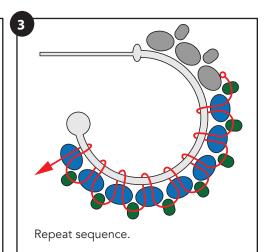
Instructions

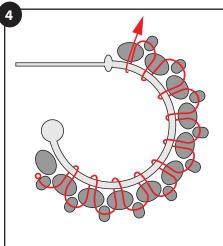


With 3' of thread, tie end to the hoop earring. Pick up rondelle, 8/0 seed bead and rondelle. Loop under hoop and sew through rondelle bead.

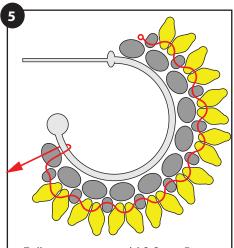


Pick up 8/0 seed bead and rondelle. Loop under hoop and sew through rondelle bead.

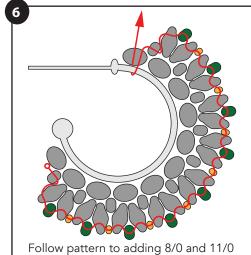




Sew back through beads and hoop to secure pattern.



Follow pattern to add 2 SuperDuos between 8/0 seed beads.



seed beads between SuperDuos.



Sew through a few beads and tie off ends. AND repeat all steps for other earring!

